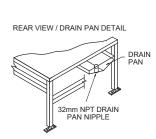
Cleveland

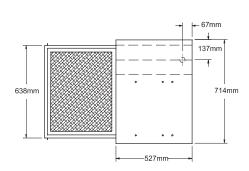
450mm high support stand Removable drain drawer All stainless steel

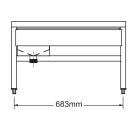
STANDARD FEATURES

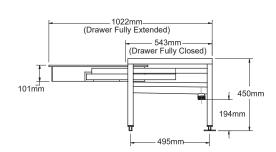
- All Stainless Steel construction with 32mm square tubing
- Adjustable Feet (rear feet are flanged for Floor Bolting)
- Ideal for mounting table top kettles KET6T or KET12T
- Splash guard SG28 for ST-28



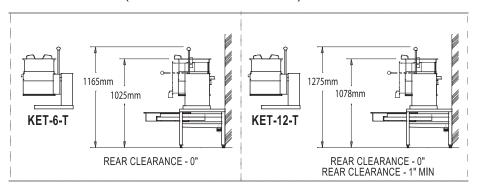








MOUNTING OPTIONS (SELECT ANY ONE UNIT PER STAND)



NOTES:

Cleveland Range reserves right of design improvement or modification, as warranted.





